
THANK YOU FOR YOUR PURCHASE!

Thank you so much for your download! I work hard to make sure every resource is **engaging**, **flexible**, **and accessible**. If you have any questions, please email me at nouvelle.ela@gmail.com and I'll help you as soon as I can.

If you purchased this resource on TeachersPayTeachers, you can receive TPT credit for leaving feedback on products. Credit can be redeemed for future purchases. You can give feedback through "My Purchases" in your TpT account. Be sure to follow me for updates & freebies!







Hi, I'm Danielle from Nouvelle ELA

I've been teaching English Language Arts and ESL since 2009. I got my Bachelor's in Secondary English Education from the University of Idaho and my Master's in *Didactiques des Langues Etrangères* (Teaching Foreign Languages) from the Université de Poitiers. I have taught in Oregon, North Carolina, Puerto Rico, France, and Germany.

I love creating resources and helping teachers find innovative ways to connect students to literature, drama, and poetry. I've also written two books of puzzles and riddles for kids. My wife is a Coast Guard helicopter pilot and we live with our dog Padfoot and our cat Crookshanks on the Oregon Coast.

Please: Enjoy this activity in your personal classroom and in a secure digital learning environment. Use this activity again and again for every year that you teach this content. Post this activity for free on a public website or in any Facebook or other social group. Reproduce any part of this activity for resale. Tell other teachers about this activity and direct them to the product page. You can also

The unauthorized reproduction or distribution of a copyrighted work is illegal. Criminal copyright infringement, including infringement without monetary gain, is investigated by the FBI and is punishable by fines and federal imprisonment.


(including posting it in a district resource bank)

without purchasing additional licenses.

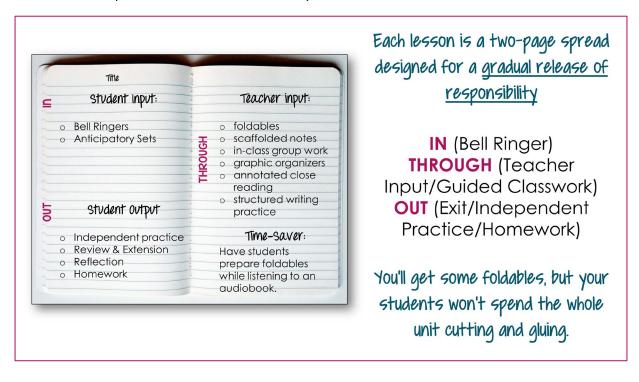
purchase additional licenses for this resource at a reduced rate under the "My Purchases"

tab at TpT.


This Interactive Notebook bundle is made up of materials I developed and used with 8th & 9th graders to teach short stories, core novels, poetry, drama, and more. Each student has one notebook that stays in the classroom.




Since these are interactive notebooks "for big kids," you won't see as much cutting and gluing as you may in elementary school. Instead, I use the **IN-THROUGH-OUT** method in most of my lessons. You can adapt the contents to meet your needs.



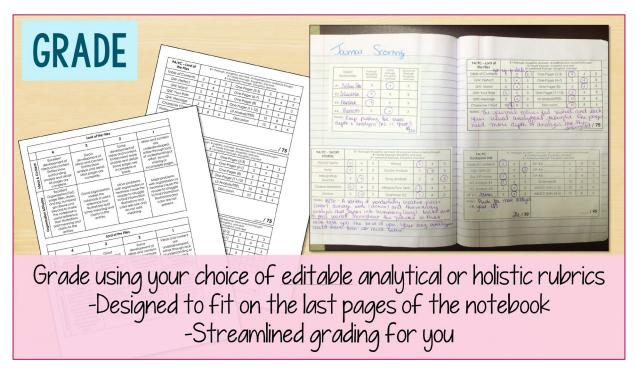
You can edit every unit calendar and student overview. In fact, you'll want to look at these calendars first. Once you have your content in place, you'll communicate it to students on the one-page "overview" that will tell them what occurs on each page of the notebook.



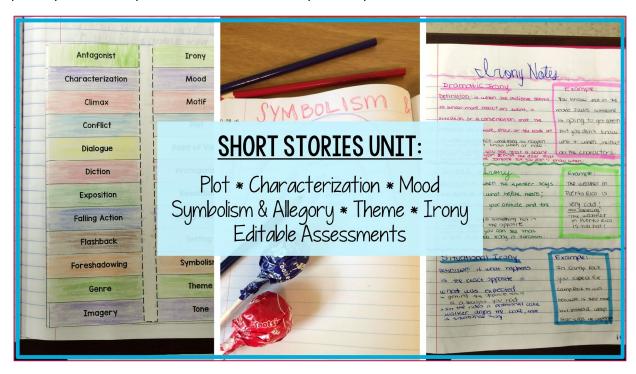
I include the foldables and materials I use in my classes. You're totally free to add spreads (2-page lessons) and materials at any point. That's the beauty of this approach – it's modular and adaptable. If you need an extra vocabulary lesson, add it in.



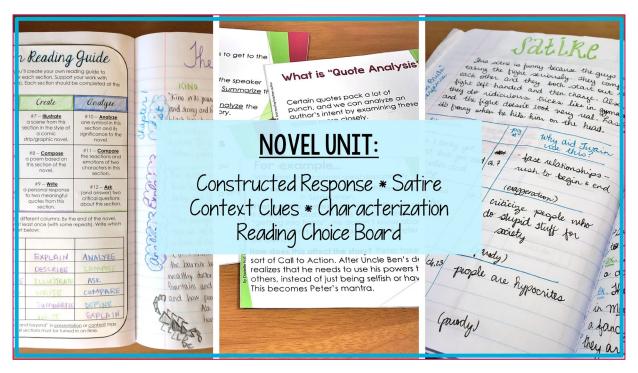
Grading interactive notebooks can seem daunting. I like to use rubrics and grade student notebooks twice a quarter. Since notebooks stay in the classroom, there's no need to "collect" them. Here is my approach to grading (blog post).



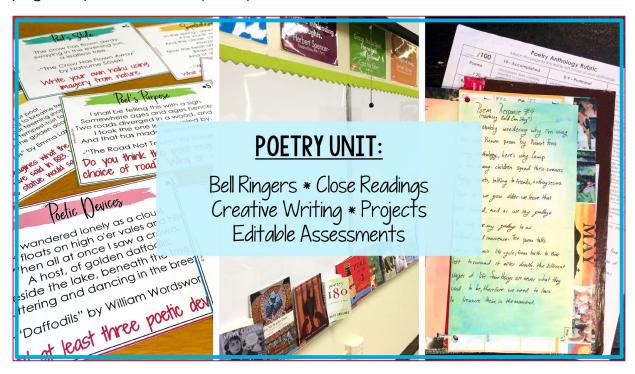
The first unit in my year is Short Stories, so this is also how we do our literary elements practice and review. You can use any short stories you want. This resource includes a curated list of contemporary short story recommendations by literary element.




Your novel unit is much more "build your own" than the other units, simply because of different teaching goals we may have. You can mix-and-match spreads as needed. If you do a second novel unit, eliminate the introductory lessons (like quote analysis) and focus on practice.



The poetry unit is also adaptable for different poems. The final project for this unit is an anthology that students create from poems they find and write. That means that students will be applying analysis skills to completely different texts.



This drama unit has built-in opportunities to get students on-stage, whether it's in Reader's Theatre or for a Staged Reading. Here's how to do a play in 5 days (blog post)!



If your students are new to ISNs, you may want to run through the set-up PPT with them. This is totally optional, but it is MUCH EASIER to use your interactive notebooks if everyone has the same set up and pagination.



WIDE LENS: YOUR SECONDARY ELA CURRICULUM

Here's a biiiig overview of how this interactive notebook bundle works for 36 weeks. This is just one approach. Please feel free to adapt this to your needs. You know your students best. ©

Back-to-School activities (2 weeks)
*I've included my Back-to-School Escape Room and Peer Interview projects as options. Generally, I don't start ISNs right away since so much is in flux during these first couple of weeks. If you'd like another great activity for BtS, check out this Asset-Based Profile freebie .
Short Stories Unit (4-5 weeks)
After Short Stories, I usually do some sort of game unit or creative writing interlude. I haven't included this because the needs vary so much from school-to-school, but you may be interested in my best-selling creative writing assignment, Abandoned Places .
If you're looking for an awesome short research project for this time slot, check out Monsters Through Time and leverage that Spooky Season energy.
Novel #1 (5 weeks)
Drama Unit (5 weeks) This is generally split by vacation for me. It's a good reason to get students up and moving with some stage time. Sometimes, I have students read the play before break and then we spend time after the break acting.
Novel #2 (4 weeks) This is a second class novel or literature circles. For this, skip the introductory materials and get straight to practice. For literature circles, students can stay accountable with one-pagers.
If you don't want to do another novel, this is an excellent opportunity for a research project. My students love researching <u>Inventions and Innovations</u> .
Poetry Unit (5 weeks)
This is always a messy time of year with standardized testing, etc.
I use this time to do my Photo Analysis & Media Literacy Unit. I haven't included it in this bundle because I don't want to presume what your year looks like. If you choose this route, it is a GREAT unit if you've got kids in and out for make-up testing, activities, and trips. It's super flexible and students can work on their own if they need to.
This is another time of year that can greatly vary depending on the school. You may need to block this off for exams or you may have required activities.
If you want students to work on strengthening fiction and nonfiction skills, check out my digital adventure series, <u>Terminus</u> .

KEEP IN TOUCH FOR UPDATES AND FREEBIES!



Nouvelle ELA Blog

enouvelle_ela

Get even more goodies!

I send out email updates with new resources, information on sales and promotions, and lots of freebies! <u>Sign up here</u> for more awesomeness delivered straight to your inbox.

YOU MAY ALSO LIKE:

